

Vishay Semiconductors

Infrared Emitting Diode, 950 nm, GaAs

Description


TSUS4300 is an infrared emitting diode in standard GaAs on GaAs technology, molded in a clear, blue tinted plastic package. Its lens provides a high radiant intensity without external optics.

Features

- · High radiant power and radiant intensity
- Low forward voltage
- Suitable for DC and high pulse current operation
- Standard T-1(Ø 3 mm) package
- Angle of half intensity $\phi = \pm 16^{\circ}$
- Peak wavelength $\lambda_p = 950 \text{ nm}$
- · High reliability
- · Good spectral matching to Si photodetectors
- Lead-free component
- Component in accordance to RoHS 2002/95/EC and WEEE 2002/96/EC

Absolute Maximum Ratings

 $T_{amb} = 25 \degree C$, unless otherwise specified





Infrared remote control systems with small package and low cost requirements in combination with silicon photo detectors. Infrared source in reflective sensors, tabe end detection. Excellent matching with phototransistor TEFT 4300.

Parameter	Test condition	Symbol	Value	Unit
Reverse Voltage		V _R	5	V
Forward current		١ _F	100	mA
Peak Forward Current	t _p /T = 0.5, t _p = 100 μs	I _{FM}	200	mA
Surge Forward Current	t _p = 100 μs	I _{FSM}	2	А
Power Dissipation		P _V	170	mW
Junction Temperature		Тj	100	°C
Operating Temperature Range		T _{amb}	- 55 to + 100	°C
Storage Temperature Range		T _{stg}	- 55 to + 100	°C
Soldering Temperature	$t \leq$ 5 sec, 2 mm from case	T _{sd}	260	°C
Thermal Resistance Junction/ Ambient		R _{thJA}	450	K/W

Electrical Characteristics

 $T_{amb} = 25 \ ^{\circ}C$, unless otherwise specified

Parameter	Test condition	Symbol	Min	Тур.	Max	Unit
Forward Voltage	$I_F = 100 \text{ mA}, t_p = 20 \text{ ms}$	V _F		1.3	1.7	V
	$I_F = 1.5 \text{ A}, t_p = 100 \ \mu \text{s}$	V _F		2.2		V
Temp. Coefficient of V _F	I _F = 100 mA	TK _{VF}		- 1.3		mV/K

Vishay Semiconductors



Parameter	Test condition	Symbol	Min	Тур.	Max	Unit
Reverse Current	V _R = 5 V	I _R			100	μA
Breakdown Voltage	I _R = 100 μA	V _(BR)	5	40		
Junction capacitance	V _R = 0 V, f = 1 MHz, E = 0	Cj		30		pF

Optical Characteristics

 T_{amb} = 25 °C, unless otherwise specified

Parameter	Test condition	Symbol	Min	Тур.	Max	Unit
Radiant Intensity	I _F = 100 mA, t _p = 20 ms	l _e	7	18	35	mW/sr
	$I_F = 1.5 \text{ A}, t_p = 100 \ \mu \text{s}$	Ι _e		160		mW/sr
Radiant Power	I _F = 100 mA, t _p = 20 ms	φ _e		20		mW
Temp. Coefficient of ϕ_{e}	I _F = 20 mA	TKφ _e		- 0.8		%/K
Angle of Half Intensity		φ		± 16		deg
Peak Wavelength	I _F = 100 mA	λ _p		950		nm
Spectral Bandwidth	I _F = 100 mA	Δλ		50		nm
Temp. Coefficient of λ_p	I _F = 100 mA	ΤΚλ _p		0.2		nm/K
Rise Time	I _F = 100 mA	t _r		800		ns
	I _F = 1.5 A	t _r		400		ns
Fall Time	I _F = 100 mA	t _f		800		ns
	I _F = 1.5 A	t _f		400		ns
Virtual Source Diameter		Ø		2.1		mm

Typical Characteristics (Tamb = 25 °C unless otherwise specified)

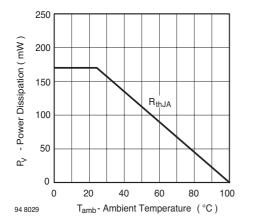
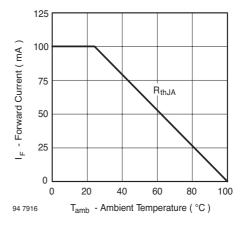
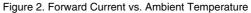


Figure 1. Power Dissipation vs. Ambient Temperature







Vishay Semiconductors

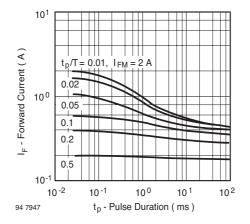


Figure 3. Pulse Forward Current vs. Pulse Duration

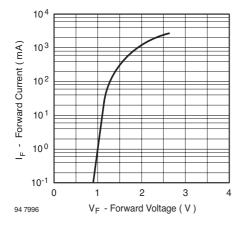


Figure 4. Forward Current vs. Forward Voltage

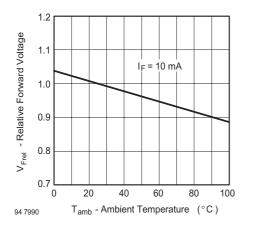


Figure 5. Relative Forward Voltage vs. Ambient Temperature

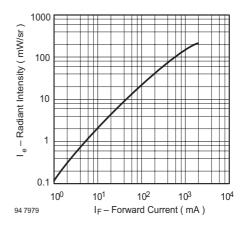


Figure 6. Radiant Intensity vs. Forward Current

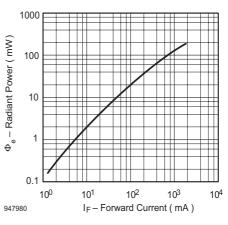


Figure 7. Radiant Power vs. Forward Current

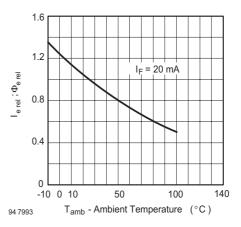
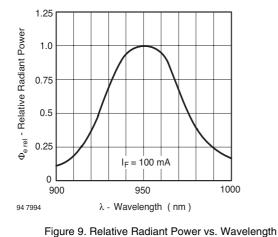


Figure 8. Rel. Radiant Intensity/Power vs. Ambient Temperature

Vishay Semiconductors





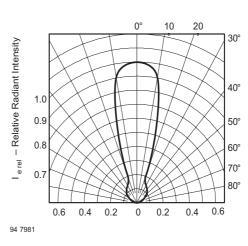
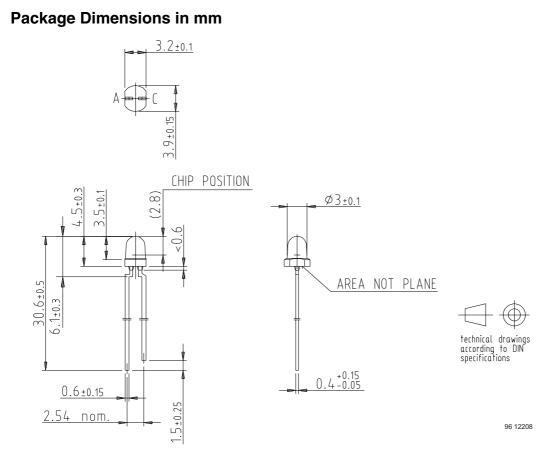


Figure 10. Relative Radiant Intensity vs. Angular Displacement



4



Vishay Semiconductors

Ozone Depleting Substances Policy Statement

It is the policy of Vishay Semiconductor GmbH to

- 1. Meet all present and future national and international statutory requirements.
- 2. Regularly and continuously improve the performance of our products, processes, distribution and operatingsystems with respect to their impact on the health and safety of our employees and the public, as well as their impact on the environment.

It is particular concern to control or eliminate releases of those substances into the atmosphere which are known as ozone depleting substances (ODSs).

The Montreal Protocol (1987) and its London Amendments (1990) intend to severely restrict the use of ODSs and forbid their use within the next ten years. Various national and international initiatives are pressing for an earlier ban on these substances.

Vishay Semiconductor GmbH has been able to use its policy of continuous improvements to eliminate the use of ODSs listed in the following documents.

- 1. Annex A, B and list of transitional substances of the Montreal Protocol and the London Amendments respectively
- 2. Class I and II ozone depleting substances in the Clean Air Act Amendments of 1990 by the Environmental Protection Agency (EPA) in the USA
- 3. Council Decision 88/540/EEC and 91/690/EEC Annex A, B and C (transitional substances) respectively.

Vishay Semiconductor GmbH can certify that our semiconductors are not manufactured with ozone depleting substances and do not contain such substances.

We reserve the right to make changes to improve technical design and may do so without further notice.

Parameters can vary in different applications. All operating parameters must be validated for each customer application by the customer. Should the buyer use Vishay Semiconductors products for any unintended or unauthorized application, the buyer shall indemnify Vishay Semiconductors against all claims, costs, damages, and expenses, arising out of, directly or indirectly, any claim of personal damage, injury or death associated with such unintended or unauthorized use.

Vishay Semiconductor GmbH, P.O.B. 3535, D-74025 Heilbronn, Germany Telephone: 49 (0)7131 67 2831, Fax number: 49 (0)7131 67 2423



Vishay

Notice

Specifications of the products displayed herein are subject to change without notice. Vishay Intertechnology, Inc., or anyone on its behalf, assumes no responsibility or liability for any errors or inaccuracies.

Information contained herein is intended to provide a product description only. No license, express or implied, by estoppel or otherwise, to any intellectual property rights is granted by this document. Except as provided in Vishay's terms and conditions of sale for such products, Vishay assumes no liability whatsoever, and disclaims any express or implied warranty, relating to sale and/or use of Vishay products including liability or warranties relating to fitness for a particular purpose, merchantability, or infringement of any patent, copyright, or other intellectual property right.

The products shown herein are not designed for use in medical, life-saving, or life-sustaining applications. Customers using or selling these products for use in such applications do so at their own risk and agree to fully indemnify Vishay for any damages resulting from such improper use or sale.